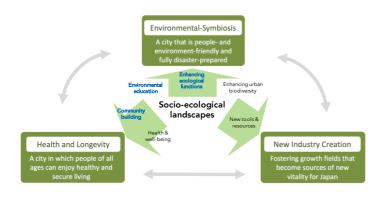
# A step towards the Kashiwanoha Smart City Vision -Common grounds



How can we enhance biophysical function at the site? How can we build community and promote environmental education amongst existing users?

## Similar spaces in the vicinity



### Why LALAPORT Plaza?

High visibility & human traffic (especially families with children)

Relatively large space that can support multiple uses/func-

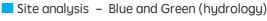
Opportunities to optimise ecological function and the seasonality of human use (hourly, weekly, annually)

#### ■Site analysis - 'Social' (accessibility)

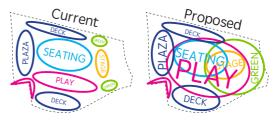


■ Site analysis - 'Social' (visual porosity)







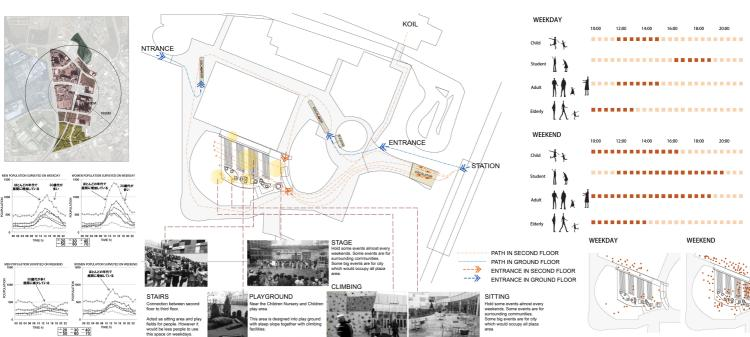


**Zoned Functions** 

**Overlapping Functions** 









# Enhance site versatility and ecological performance



Solar shading & wind block

Promote the use of the site as a communal and educational space

